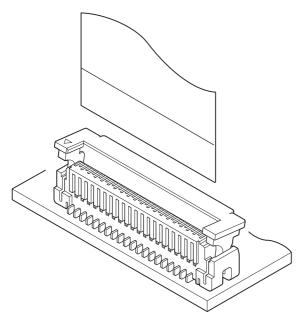






0.3mm pitch/Connectors for FPC



Vertical 0.3mm pitch ZIF type connector. This connector was mainly developed to connect FPC and subminiature digital products such as DVC, DSC, PDAs and so

- Vertical ZIF type FPC connector
- Space saving
- Adoption of slider structure

Specifications -

 Current rating: 0.2A AC, DC · Voltage rating: 50V AC, DC • Temperature range: -25°C to +85°C

(including temperature rise in applying

electrical current)

Contact resistance: Initial value/50m Ω max.

After environmental testing/50m Ω max.

(variation from initial value)

• Insulation resistance: 50M Ω min. Withstanding voltage: 200V AC/minute • Applicable FPC: Conductor pitch/0.3mm <0.6mm pitch staggered>

Conductor width/0.3mm

Mating part thickness/0.2±0.03mm

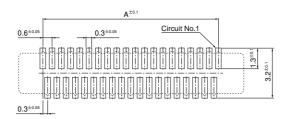
* RoHS compliant products are published.

- * Refer to "General Instruction and Notice when using Terminals and Connectors" at the end of this catalog.
- * Contact JST for details.

Standards -

Recognized E60389

PC board layout (viewed from component side) and Assembly layout



Note: 1. Tolerances are non-cumulative: ±0.1mm for all centers.

2. The dimensions above should serve as a guideline. Contact JST for details.

Inner lock type (39 circuits or less)

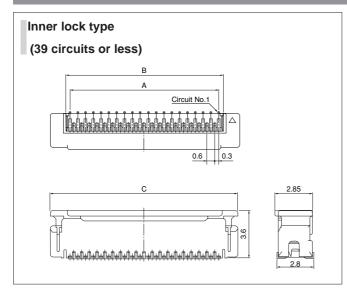


Outer lock type (41 circuits or more)



FXZT CONNECTOR

Connector

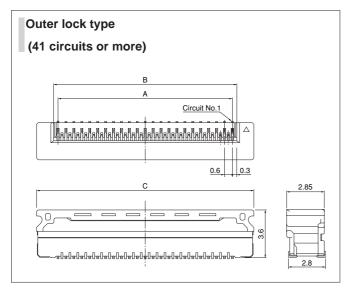


Circuits		Dimensions (mm)			Q'ty /
	Model No.	А	В	С	reel
17	17FXZT-SM1-GAN-TF	4.8	5.4	8.0	2,000
21	21FXZT-SM1-GAN-TF	6.0	6.6	9.2	2,000
23	23FXZT-SM1-GAN-TF	6.6	7.2	9.8	2,000
25	25FXZT-SM1-GAN-TF	7.2	7.8	10.4	2,000
27	27FXZT-SM1-GAN-TF	7.8	8.4	11.0	2,000
31	31FXZT-SM1-GAN-TF	9.0	9.6	12.2	2,000
33	33FXZT-SM1-GAN-TF	9.6	10.2	12.8	2,000
39	39FXZT-SM1-GAN-TF	11.4	12.0	14.6	2,000

Material and Finish

Contact: Copper alloy, nickel-undercoated, gold-plated (nickel-stripe) Slider housing: Heat resisting resin, UL94V-0, black Socket housing: Heat resisting resin, UL94V-0, natural

RoHS compliance This product displays (LF)(SN) on a label.



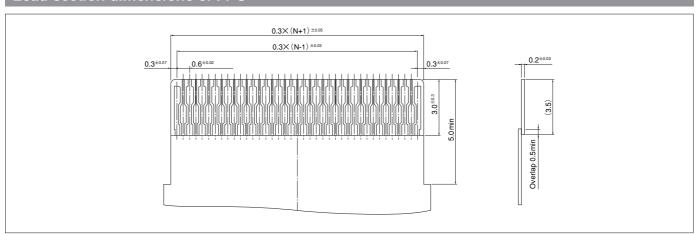
Circuits	Model No.	Dimensions (mm)			Q'tv /
		Α	В	С	reel
45	45FXZT-SM1-GAN-TF	13.2	13.8	16.4	2,000
51	51FXZT-SM1-GAN-TF	15.0	15.6	18.2	2,000

Material and Finish

Contact: Copper alloy, nickel-undercoated, gold-plated (nickel-stripe) Slider housing: Heat resisting resin, UL94V-0, black Socket housing: Heat resisting resin, UL94V-0, natural

RoHS compliance This product displays (LF)(SN) on a label.

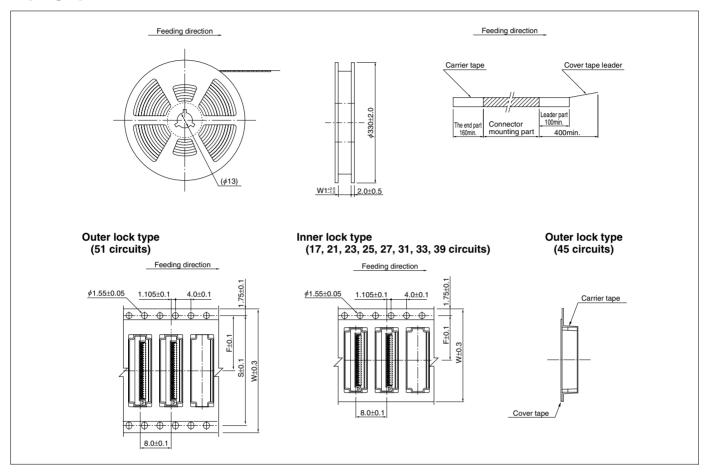
Lead section dimensions of FPC



Note: N---Number of circuits

FXZT CONNECTOR

Taping specifications -



Inner lock type

Circuita	Dimensions (mm)		Reel dimmensons (mm)	Q'ty /	
Circuits	F	W	W ₁	reel	
17	7.5	16.0	17.5	2,000	
21 to 39	11.5	24.0	25.5	2,000	

Outer lock type

Circuito	Dimensions (mm)		Reel dimmensons (mm)	Q'ty /		
Circuits	F	S	W	W ₁	reel	
45	11.5	_	24.0	25.5	2,000	
51	14.2	28.4	32.0	33.5	2,000	

Note:

- 1. Specifications conform to JIS C 0806. The tape width, connector loading recess square hole dimensions, etc. are determined by the number of circuits and external shape of the connector to be loaded.
- 2. Specifications are subject to change without prior notice.