

# SR320 - SR3100 SCHOTTKY BARRIER DIODES

VOLTAGE RANGE: 20 - 100V CURRENT: 3.0 A

## **Features**

- Schottky Barrier Chip
- Guard Ring Die Construction for Transient Protection
- High Current Capability
- Low Power Loss, High Efficiency
- High Surge Current Capability
- For Use in Low Voltage, High Frequency Inverters, Free Wheeling, and Polarity Protection Applications

#### **Mechanical Data**

Case: DO-201AD, Molded Plastic

Terminals: Plated Leads Solderable per

MIL-STD-202, Method 208

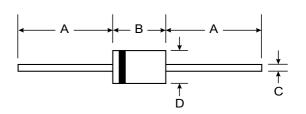
Polarity: Cathode Band
Waisht: 4.9 proper (approximate)

Weight: 1.2 grams (approx.)Mounting Position: Any

Marking: Type Number







DO-201AD							
Dim	Min	Max					
Α	25.40	_					
В	7.20	9.50					
С	1.20	1.30					
D	4.80	5.30					
All Dimensions in mm							

## Maximum Ratings and Electrical Characteristics @TA=25°C unless otherwise specified

Single Phase, half wave, 60Hz, resistive or inductive load. For capacitive load, derate current by 20%.

Characteristic	Symbol	SR320	SR330	SR340	SR350	SR360	SR380	SR3100	Unit
Peak Repetitive Reverse Voltage Working Peak Reverse Voltage DC Blocking Voltage	VRRM VRWM VR	20	30	40	50	60	80	100	V
RMS Reverse Voltage	VR(RMS)	14	21	28	35	42	56	70	V
Average Rectified Output Current @T <sub>L</sub> = 95°C (Note 1)	lo	3.0							А
Non-Repetitive Peak Forward Surge Current 8.3ms Single half sine-wave superimposed on rated load (JEDEC Method)	İFSM	80						А	
Forward Voltage @I <sub>F</sub> = 3.0A	VFM	0.55 0.75 0.85				85	V		
	lгм	0.5 20							mA
Typical Junction Capacitance (Note 2)	Cj	250						pF	
Typical Thermal Resistance (Note 1)	R ⊕ JA	20						°C/W	
Operating and Storage Temperature Range	Тj, Tsтg	-65 to +150							°C

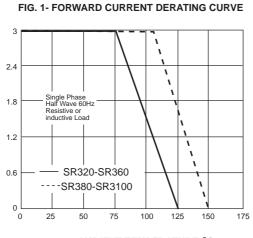
Note: 1. Valid provided that leads are kept at ambient temperature at a distance of 9.5mm from the case.

2. Measured at 1.0 MHz and applied reverse voltage of 4.0V D.C.

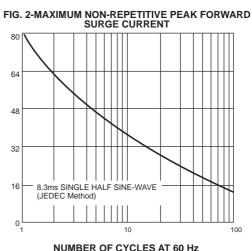


## **RATINGS AND CHARACTERISTIC CURVES SR320 THRU SR3100**

AVERAGE FORWARD RECTIFIED CURRENT, AMPERES

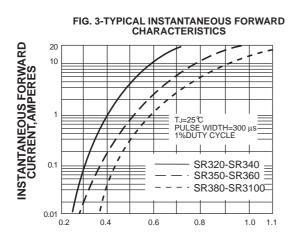




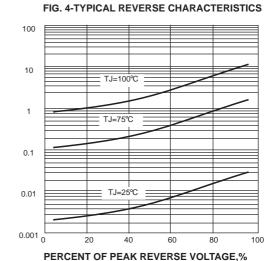


AMBIENT TEMPERATURE,°C






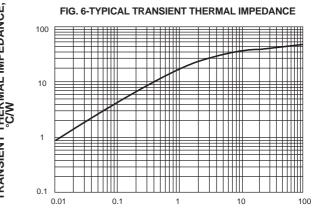
INSTANTANEOUS REVERSE CURRENT, MILLAMPERES



INSTANTANEOUS FORWARD VOLTAGE, **VOLTS** 







t,PULSE DURATION,sec.